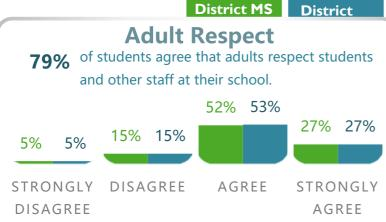
Washoe County School District - Middle School

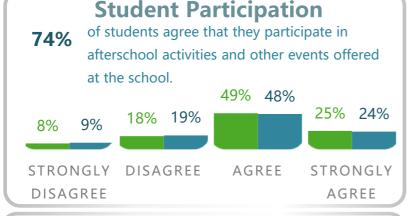


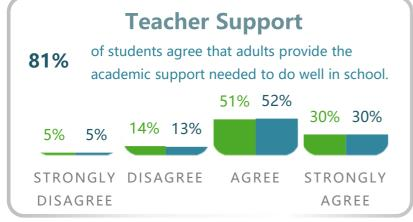
Number of Surveys 8680 Returned

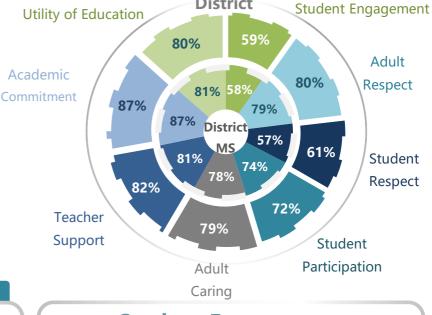
The charts on this page display the % of students who marked each response option across all questions in a scale. The caption above each chart represents the percentage of "Agree"/"Strongly Agree" or "Easy"/"Very Easy" responses across all items in a scale.* The tables on the next pages display the results of all survey questions and which items are included in each scale.

*Excludes "Don't Know" & "N/A" from totals



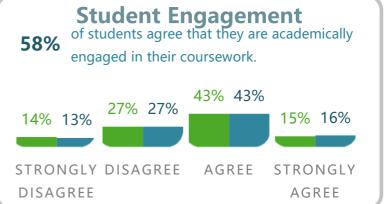




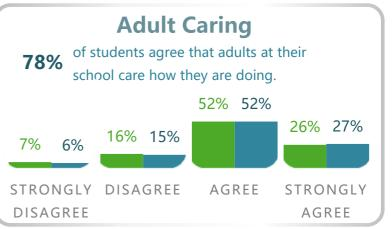


District - School Comparison on Scales

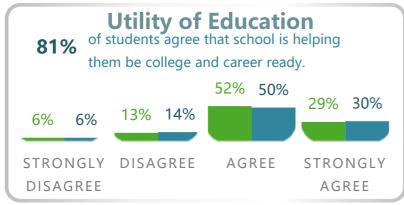
District

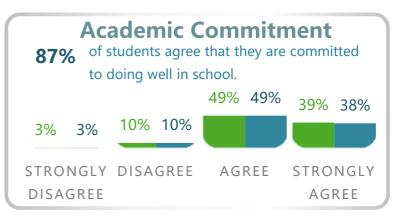






2016 Climate/Safety Survey Scale Scores





District MS District

Social Emotional Skills

Self Awareness - Self Concept 76% of students think it is easy to identify their

strengths, challenges, and potential.

VERY EASY	22%	20%
EASY	53%	53%
DIFFICULT	21%	23%
VERY DIFFICULT	4%	4%

Self Awareness - Emotions of students think it is easy to identify

their emotions.

VERY EASY	29%	28%
EASY	45%	45%
DIFFICULT	20%	21%
VERY DIFFICULT	6%	6%

Social Awareness

of students think it is easy to be ethical,

empathetic, and aware of supports.

VERY EASY	26%	25%
EASY	53%	52%
DIFFICULT	17%	19%
VERY DIFFICULT	4%	4%

Self Management - Emotions

of students think it is easy to manage their emotions.

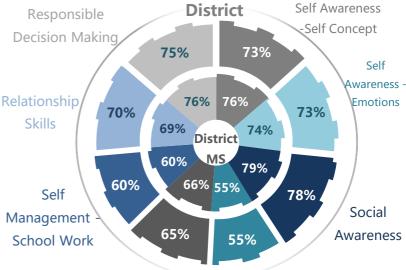
VERY EASY	14%	13%
EASY	41%	41%
DIFFICULT	33%	35%
VERY DIFFICULT	11%	11%

Relationship Skills

69% of students think it is easy to establish and maintain healthy relationships.

VERY EASY	24%	26%
EASY	45%	44%
DIFFICULT	20%	20%
VERY DIFFICULT	12%	11%

District - School Comparison on Scales



Self Management - Self Management -

Goals Emotions Self Management - Goals

66% of students think it is easy to set and

 achieve goals for success.

 VERY EASY
 19%
 18%

 EASY
 47%
 47%

 DIFFICULT
 28%
 29%

 VERY DIFFICULT
 6%
 6%

Self Management - Sch.Work

60% of students think it is easy to monitor and achieve behaviors related to school success.

VERY EASY	17%	17%
EASY	44%	43%
DIFFICULT	31%	31%
VERY DIFFICULT	8%	9%

Responsible Decision Making

76% of students think it is easy to make responsible decisions and problem solve effectively.

VERY EASY	26%	27%
EASY	49%	49%
DIFFICULT	18%	19%
VERY DIFFICULT	6%	6%

Student Climate Individual Items

The tables below show the percentage of students in your school who provided a response to each question on the survey across response categories.

Note: These questions should be reviewed along with your school's results on each scale on the previous page.

response categories.			pict	nous page
Table 1. Social/Emotional Skills (grades 5, 6, 8, and 11 only)				
Self-Awareness Subscale				
a. Self-Concept:	Very	Difficult	Easy	Very
	Difficult			Easy
1. Knowing what my strengths are.	2%	13%	54%	31%
2. Knowing how to get better at things that are hard for me to do at school.	3%	30%	53%	14%
3. Knowing when I am wrong about something.	4%	20%	55%	21%
4. Knowing when I can't control something.	5%	20%	51%	24%
b. Emotion Knowledge:				
1. Knowing when my feelings are making it hard for me to focus.	6%	19%	47%	28%
2. Knowing the emotions I feel.	6%	19%	41%	34%
3. Knowing ways to make myself feel better when I'm sad.	10%	27%	38%	25%
4. Noticing what my body does when I am nervous.	5%	14%	48%	33%
5. Knowing when my mood affects how I treat others.	4%	16%	50%	30%
6. Knowing ways I calm myself down.	8%	22%	44%	26%
Social Awareness Subscale				
1. Learning from people with different opinions than me.	5%	21%	56%	18%
2. Knowing what people may be feeling by the look on their face.	3%	16%	49%	32%
3. Knowing when someone needs help.	2%	14%	55%	29%
4. Knowing how to get help when I'm having trouble with a classmate.	7 %	22%	48%	23%
5. Knowing how my actions impact my classmates.	3%	14%	56%	27%
Self-Management Subscale				
a. Emotion Management:	Very Difficult	Difficult	Easy	Very Eas
1. Getting through something even when I feel frustrated.	10%	37%	41%	11%
2. Being patient even when I am really excited.	10%	29%	44%	18%
3. Staying calm when I feel stressed.	15%	36%	36%	13%
4. Working on things even when I don't like them.	10%	32%	45%	13%
b. Goal Management:				
1. Finishing tasks even if they are hard for me.	6%	36%	45%	14%
2. Setting goals for myself.	5%	18%	44%	33%
3. Reaching goals that I set for myself.	9%	33%	43%	15%
4. Thinking through the steps it will take to reach my goal.	5%	25%	54%	16%
c. School Work:				
1. Doing my schoolwork even when I do not feel like it.	10%	31%	42%	17%
2. Being prepared for tests.	6%	28%	49%	17%
3. Working on assignments even when they are hard.	5%	33%	47%	14%
4. Planning ahead so I can turn a project in on time.	8%	30%	43%	18%
5. Finishing my schoolwork without reminders.	8%	30%	42%	20%
6. Staying focused in class even when there are distractions.	13%	36%	39%	13%
Relationship Skills Subscale	461	4.50	F 40.1	
1. Respecting a classmate's opinions during a disagreement.	4%	16%	56%	24%
2. Getting along with my classmates.	4%	12%	51%	33%
3. Sharing what I am feeling with others.	27%	32%	30%	11%
4. Talking to an adult when I have problems at school.	21%	28%	36%	15%
5. Being welcoming to someone I don't usually eat lunch with.	7% 5%	19%	51%	23%
6. Getting along with my teachers.	5%	12%	44%	38%

	_			
Responsible Decision-Making Subscale				
1. Thinking about what might happen before making a decision.	6%	24%	52%	19%
2. Knowing what is right or wrong.	2%	9%	46%	42%
3. Thinking of different ways to solve a problem.	3%	19%	56%	22%
4. Saying "no" to a friend who wants to break the rules.	8%	17%	43%	33%
5. Helping to make my school a better place.	10%	24%	49%	17%
Table 2. Student Engagement				
	Strongly	D:	A	Strongly
	Disagree	Disagree	Agree	Agree
2a. Most of what I learn in school is interesting.	9%	26%	55%	10%
2b. School keeps my mind really busy.	6%	16%	47%	30%
2c. Time seems to pass very quickly in my classes.	23%	32%	32%	12%
2d. I think a lot about what I learn in my classes even when I'm out of school.	13%	34%	43%	10%
2e. I look forward to coming to school every day.	19%	29%	39%	14%
Table 3. Adult Respect				
	Strongly	Disagras	A a ma a	Strongly
	Disagree	Disagree	Agree	Agree
3a. Teachers and staff at my school treat each other with respect.	3%	8%	50 %	39%
3b. Teachers and staff at my school treat all students fairly.	11%	29%	42%	19%
3c. Teachers and staff at my school trust students to make good choices.	7%	18%	54%	21%
3d. Teachers and staff at my school treat students with respect.	6%	16%	53%	25%
3e. The rules and school-wide expectations for behavior are very clear at my	3%	12%	53%	32%
school.	3 70	12 /0	33 70	<i>32 7</i> 0
3f. Teachers and staff always make sure students follow rules and expectations	3%	13%	53%	31%
for behavior.				
3g. There are examples of different racial, ethnic or cultural backgrounds in the	4%	13%	61%	23%
class lessons at this school.				
Table 4. Student Respect	G: I			61
	Strongly	Disagree	Agree	Strongly
As Charles to the second and the set to a show a second at all seconds.	Disagree			Agree
4a. Students at my school treat teachers and staff with respect.	14%	38%	41%	6%
4b. Students treat other students at my school the same regardless of their	17%	35%	41%	8%
similarities or differences.				
4c. Students of different cultural backgrounds, races, or ethnicities get	6%	14%	60%	21%
along well at this school.	440/	200/	F40/	00/
4d. Students at my school care about each other.	11%	29%	51%	9%
4e. Students at this school think it is important to follow the rules and	17%	41%	37 %	5%
			260/	15%
expectations.	110/	200/		
*4f. Students at this school are often teased or picked on. 4g. Boys and girls are treated equally well at this school.	11% 9%	39% 21%	36% 50%	20%

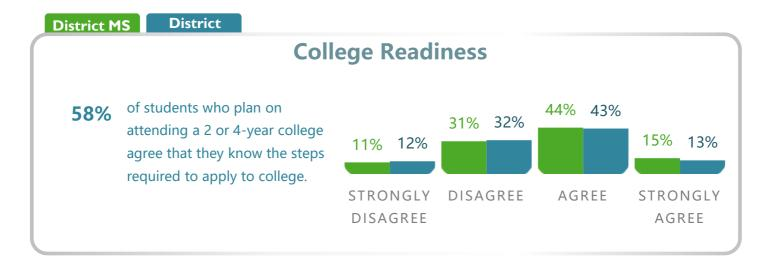
Table 5. Student Participation				
	Strongly Disagree	Disagree	Agree	Strongly Agree
5a. I regularly attend school-sponsored events, such as school dances, sporting events, student performances, or other school activities.	11%	23%	46%	20%
5b. I regularly participate in extra-curricular activities offered through this school, such as school clubs or organizations, musical groups, sports teams, student government, or any other extra-curricular activities.	14%	29%	39%	18%
5c. There are lots of chances for students to get involved in sports, clubs, and other school activities outside of class.	3%	10%	53%	34%
5d. I have a lot of chances to be part of class discussions or activities.	3%	10%	59%	27%

Table 6. Adult Caring				
	Strongly Disagree	Disagree	Agree	Strongly Agree
6a. Teachers and staff at my school care about every student.	6%	18%	49%	27%
6b. Teachers and staff at my school listen to students' ideas and opinions.	6%	18%	55%	22%
6c. Teachers and staff at my school talk openly to students about school issues.	6%	20%	54%	20%
6d. There is a teacher or adult who will care if I'm not in school.	8%	17%	45%	30%
6e. There is at least one adult at my school who is willing to help me with a	FO/			
personal problem.	5%	8%	48%	38%
6f. My teachers care about me.	6%	12%	56%	27%
6g. I feel like I belong at this school.	9%	16%	51%	24%
6h. My teachers make me feel good about myself.	7%	17%	55%	22%
Table 7. Teacher Support				
	Strongly Disagree	Disagree	Agree	Strongly Agree
7a. My teachers have said nice things about me to my parents or other family members.	4%	12%	53%	30%
7b. My teachers think I can get high grades in their classes if I try hard enough.	2%	4%	45%	50%
7c. My teachers connect what I am doing in school to life outside of the classroom.	8%	26%	48%	17%
7d. I feel comfortable asking my teachers for help when I'm struggling in class.	8%	20%	48%	23%
7e. There is at least one teacher at my school who would be willing to give me extra help with school work if I needed it.	3%	6%	51%	40%
7f. I can meet the expectations that my teachers have set for me.	3%	11%	60%	27%
7g. My teachers always tell me how I do on my class work, tests, and	3 /0	1170	00 /6	41 /0
homework assignments.	4%	17%	54%	25%
Table 8. Academic Commitment				
	Strongly Disagree	Disagree	Agree	Strongly Agree
8a. I can get good grades in my classes if I work hard enough.	2%	3%	43%	52%
8b. I try my hardest to do well in school.	3%	12%	48%	38%
8c. Even if the work in my classes is hard, I can learn it.	2%	9%	56%	32%
8d. I set high academic goals for myself.	4%	15%	48%	34%
8e. I feel good about what I accomplish in school.	3%	11%	49%	37%
Table 9. Utility of Education				
	Strongly Disagree	Disagree	Agree	Strongly Agree
9a. I learn things in my classes that will help me be successful in life outside of school.	6%	15%	54%	25%
9b. I will use what I learn in my classes in my future job.	6%	13%	53%	28%
9c. What I learn in my classes makes me want to get more education after high school.	6%	12%	49%	34%

Table 10. College and Career Readiness (for 8th, 9th, a	and 11th	grade	only)			
10a. Please rate your agreement to the following statement	nt.					
I could explain what classes are needed to graduate from hig another student at my school.	h school t	to	Strongly Disagree	Disagree	Agree	Strongly Agree
another student at my school.			5%	18%	59%	19%
10b. What do you plan to do after you graduate high scho	-					
99				or after hi	_	
			_	aduate hig		
68			•	ege/univer		
			-	ege/univer	-	
20				echnical sc	hool	
28		k full-ti				
26		k part-				
23			e military			
10c. In the last year, how many times have you talked	% Office	ei				
Toc. In the last year, now many times have you taked						4 or mor
				Never	1-3 times	times
1. with someone <u>at your school</u> about what you want to high school?	do after	gradua	ating	18%	44%	38%
2 with someone <u>outside of school</u> about what you want to school (for example, your friends, family, coach, mentor, etc.)?	-	graduat	ting high	10%	37%	53%
10d. Please rate your agreement to the following statement		f select	ed "2 or	4 year col	lege"):	
			Strongly Disagree	Disagree	Agree	Strongly Agree
1. I think I will be very successful in college-level courses.			4%	12%	61%	24%
2. I could describe all of the steps involved in preparing a col	lege					
application to another student at my school.	-		10%	33%	44%	12%
3. I know when the deadlines are for college applications.			15%	41%	33%	11%
4. I know what the course requirements are for the colleges I wa		nd.	11%	33%	42%	14%
5. I know how and when to apply for financial aid for college if I			13%	37%	39%	12%
10e. Please rate your agreement to the following statemer	nts (only i	if selec	ted "no p	olan" or "r	not comple	eting

10e. Please rate your agreement to the following statements (only if selected "no plan" or "not completing high school"):

	Strongly Disagree	Disagree	Agree	Strongly Agree
1. I feel prepared to pursue my career goals after graduating high school.	4%	13%	53%	30%
2. I know what type of degree (honors, GED, standard diploma, etc.) I will need from high school to pursue my career goals.	6%	17%	48%	29%




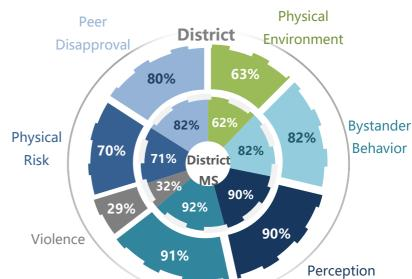
2016 Climate/Safety Survey Scale Scores

Washoe County School District - Middle School

Safety Survey

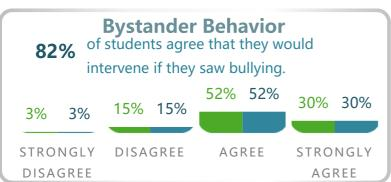
The charts on this page display the % of students who marked each response option across all questions in a scale. The caption above each chart represents the percentage of "Agree"/"Strongly Agree" responses across all items in a scale.* The tables on the next pages display the results of all survey questions and which items are include in each scale. *Excludes "Don't Know" & "N/A" from totals





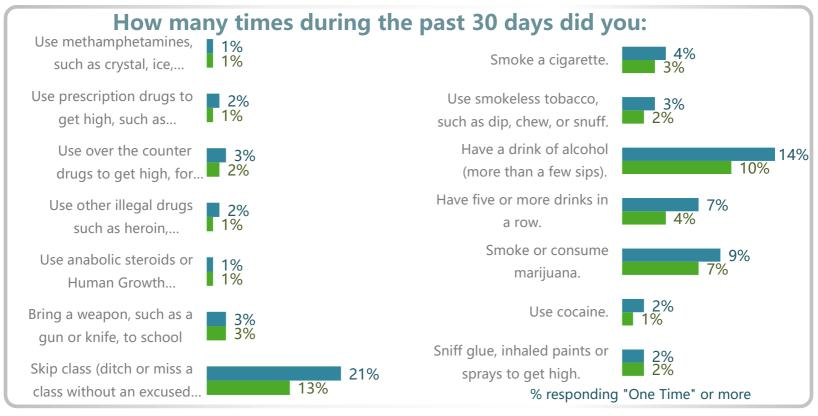
Parent Disapproval

District - School Comparison on Scales

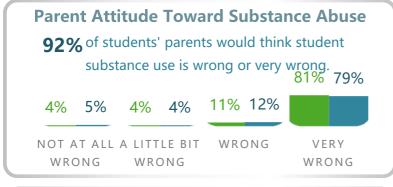




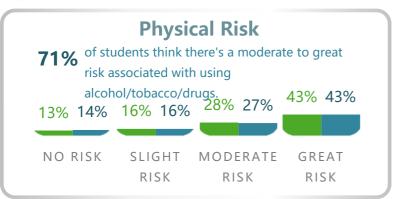
of safety

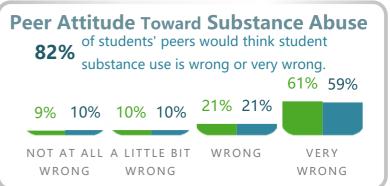


Student Perceptions of Substance Use









Numbers may not add up to 100% due to rounding

Student Safety Individual Items

The tables below show the percentage of students in your school who provided a response to each question on the survey across response categories.

Note: These questions should be reviewed along with your school's results on each scale on the previous page.

I feel safe	Strongly	Disagree	Agree	Strongly
	Disagree			Agree
11a. on the way to and from school.	2%	4%	51%	43%
11b. while at school.	2%	8%	58%	32%
11c. during lunchtime at school.	2%	7%	56%	36%
11d. in the restrooms at school.	4%	14%	56%	26%
11e. moving between classes.	2%	8%	56%	35%
11f. *at school bus stops.	3%	9%	49%	39%
11g. *riding on the school bus.	3%	9%	51%	37%

*Only students responding that they ride the school bus were presented with these questions.

Table 12. Physical Environment				
	Strongly Disagree	Disagree	Agree	Strongly Agree
12a. My school building is clean.	6%	19%	59 %	16%
12b. The temperature in my school is comfortable all year round.	12%	39%	39%	10%
12c. The bathrooms in my school are clean.	16%	37%	39%	7%
12d. *A lot of equipment at my school is broken or outdated.	15%	52%	26%	6%
12e. * Vandalism of school property is a problem at my school.	18%	51%	24%	7 %

^{*}These items were reverse coded to calculate scale scores.

Table 13. Bystander Behavior				
	Strongly Disagree	Disagree	Agree	Strongly Agree
13a. If a kid is being teased a lot, I will tell an adult at my school.	3%	13%	50 %	34%
13b. If a student is teasing another student, I will tell him or her to stop.	2%	10%	52%	37 %
13c. When I see a student is being teased, I stick up for him or her.	2%	13%	52%	34%
13d. *When I see a student being picked on, I try not to get in the middle of it.	16%	44%	31%	9%
13e. I make a point to be friendly to students I see getting picked on by others.	2%	10%	60%	28%
13f. If I hear a rumor about a student, I do not spread the rumor.	3%	11%	49%	38%
13g. I try to include other students when I see that they are alone.	2%	19%	57%	22%

131. Il i liear a fullior about a student, i do not spread the fullior.		370	1170	43%	30%
13g. I try to include other students when I see that they are alone	•	2%	19%	57 %	22%
	*This it	em was reve	rse coded to	o calculate s	cale sco
Table 14. Targeted Violence					
a. During the past 12 months, how many times on school prop	erty have	you:			
	0 times	1-2 times	3-4 times	5-6 times	7 or mo
1. been grabbed, shoved, punched or kicked by someone being	50%	25%	11%	4%	10%
mean.	30 /0	2 3 /0	1 1 70	4 /0	1070
2. been cursed at, verbally threatened, or made fun of by	40%	24%	12%	6%	19%
someone being mean.	7070	E T /0		U 70	
3. seen a physical fight.	28%	38%	19%	6%	9%
I. been in a physical fight.	82%	13%	3%	1%	2%
5. seen another student with a gun, knife, or other weapon.	79%	16%	3%	1%	2%
5. been threatened with a gun, knife, or other weapon.	93%	5%	1%	1%	1%
7. had property stolen or deliberately damaged, such as your books, clothing, or car.	66%	24%	6%	1%	3%
3. received cruel, vicious, or threatening messages through text	80%	12%	4%	1%	3%
nessaging, email, or social networking sites. had someone take your picture and forwarded it to other people's	74%	17%	4%	1%	3%
phones or posted it on the internet without your knowledge or consent.	7 7 70	1 7 70	T /0	1 70	3 70
0. had someone hack into your email account or used your	92%	5%	1%	1%	1%
phone to send mean or embarrassing material to others.	<i>J</i> <u>2</u> 70				1 70
11. been targeted, such as teased, called mean names, or was	63%	21%	7 %	2%	7 %
physically attacked, by another student.	0370	2170	1 70	2 70	1 70
o. Please indicate the reason(s) why you were targeted:					
Only presented to students who reported "one time or more"	to any qu	estions in	Yes	No	Don'
Гable 14 above)			163	NO	Knov
I. Your race, ethnicity, or national origin.			15%	59 %	26%
2. Your religious beliefs.			10%	74%	17%
3. Your gender (being male or female).			17%	69%	15%
I. A physical or mental disability.			6%	81%	12%
Because of the way you dress.			14%	71%	15%
Because you are gay, lesbian, bisexual, or someone thought you	ı were.		10%	79%	11%
7. Because of your physical characteristics (weight, height, hair col			32%	53%	14%
Table 15. Safety Knowledge			0_70		
and in our cases, in our cases				TDUE	FALC
				TRUE	FALS
1 5a. I know the purpose of Secret Witness.				80%	20%
I 5b. I know where to find the phone and/or text number for Secre	et Witness	•		57%	43%
I5c. I know who to go to for help if I am bullied in school.				93%	7 %
I5d. I know the locations of fire extinguishers in my school.				67%	33%
I5e. I know how to use a fire extinguisher.				53%	47%
15f. In the case of a fire, I know to leave the school and clear 50 fe	eet away f	rom the bu	ilding.	94%	6%

_			_		
15g. I know the locations of the emergency exits at my school.				85%	15%
15h. I would take cover under tables or desks in the event of an experience of the color of th	xplosion, e	arthquake	, or crash	95%	5%
while I am in the school building. 15i. If I saw a suspicious object or potential bomb at school, I wou	ıld immedi	ately alert	School	0.407	
Police or an adult at school.		,		94%	6%
15j. In the event of an emergency at school I know what to do.				89%	11%
15k. My school communicates with students throughout the year the event of a school emergency.				81%	19%
15l. Students are trained to be on the lookout for anything out of	the ordina	ıry (people	ı	54%	46%
behavior, containers, broken air vents, vehicles). 15m. School staff members are visible in the hallways during non-	class time			78%	22%
15n. I know what to do in the event of a code red or code yellow			201	91%	9%
Table 16. Risk-Taking Behaviors (In grade 7 or above)	IOCK GOWII	at my scho	JOI.	9170	970
How many times during the past 30 days did you:	0 times	1-2 times	3-4 times	5-6 times	7 or more
16a. Smoke a cigarette.	97%	1%	0%	0%	1%
16b. Use smokeless tobacco, such as dip, chew, or snuff.	98%	1%	0%	0%	1%
16c. Have a drink of alcohol (more than a few sips).	90%	7%	1%	1%	2%
16d. Have five or more drinks in a row.	96%	2%	0%	0%	1%
16e. Smoke or consume marijuana.	93%	3%	1%	0%	3%
16f. Use cocaine.		0%		0%	1%
	99%		0%		
16g. Sniff glue, inhaled paints or sprays to get high. 16h. Use methamphetamines, such as crystal, ice, crank, speed,	98%	1%	0%	0%	0%
chalk.	99%	0%	0%	0%	0%
16i. Use prescription drugs to get high, such as Vicodin,					
OxyContin, and Methadone.	99%	1%	0%	0%	0%
16j. Use over the counter drugs to get high, for example cough					
& cold medications or diet pills.	98%	1%	0%	0%	1%
16k. Use other illegal drugs such as heroin, hallucinogens,	99%	0%	0%	0%	0%
depressants or tranquilizers.					
16l. Use anabolic steroids or Human Growth Hormone (HGH)	99%	0%	0%	0%	0%
without a prescription.					
16m. Bring a weapon, such as a gun or knife, to school.	97%	2%	0%	0%	0%
16n. Skip class (ditch or miss a class without an excused absence).	87%	9%	2%	1%	2%
Table 16. Physical Risk					
How much do you think people risk harming themselves physi	cally or in	No Risk	Slight Risk	Moderate	Great
other ways		NO MISK	Slight Nisk	Risk	Risk
16awhen they have five or more drinks of an alcoholic beverag	e once or	11%	22%	36%	30%
twice a week?		1170	2270	30%	30%
16b. if they smoke one or more packs of cigarettes per day?		10%	10%	21%	59%
16c. if they smoke marijuana once or twice a week?		19%	21%	26%	33%
16d. if they use prescription drugs that are not prescribed to the	em?	10%	9%	25%	56%
16e. if they take one or two drinks of an alcoholic beverage nearly every		12%	19%	32%	37%
Table 17. Perception of Parent Attitude Toward Substance	-	1270	1970	3270	3170
Table 17. Ferception of Farent Attitude Toward Substance	Abuse	NI () II	A Prof. 120		\ /
		Not at all	A little bit	Wrong	Very
47 11 ()		wrong	wrong		wrong
17a. How wrong do your parents feel it would be for you to have one drinks of an alcoholic beverage nearly every day?	e or two	4%	5%	16%	76%
17b. How wrong do your parents feel it would be for you to smoke to	obacco?	4%	3%	10%	84%
17c. How wrong do your parents feel it would be for you to smoke m	arijuana?	5%	5%	10%	80%
17d. How wrong do your parents feel it would be for you to use pres	cription	4%	2%	9%	85%
drugs not prescribed to you?		1 /0	∠ /0	<i>3 /</i> 0	03/0
					4

Table 18. Perception of Peer Attitude Toward Substance Ab	ouse				_
		Not at all wrong	A little bit wrong	Wrong	Very wrong
18a. How wrong do your peers feel it would be for you to have one drinks of an alcoholic beverage nearly every day?	or two	8%	12%	24%	55%
18b. How wrong do your peers feel it would be for you to smoke to	bacco?	7%	8%	22%	63%
18c. How wrong do your peers feel it would be for you to smoke		14%	12%	17%	58%
18d. How wrong do your peers feel it would be for you to use presdrugs not prescribed to you?	cription	6%	7%	20%	66%
Table 19. Attitude Toward Peer Substance Use					
	Strongly Approve	Somewhat Approve	Neither Approve nor Disapprove	Somewhat Disapprove	Strongly Disapprove
19a. How do you feel about someone your age having one or two drinks of an alcoholic beverage nearly every day?	7%	2%	15%	14%	61%